

### **Data Sheet**

# Cisco 7604 Router

### **Product Overview**

The Cisco® 7604 Router is one of the smallest, redundant routers to offer n x 10 Gigabit Ethernet performance with services. This router is part of the Cisco 7600 Series, delivering robust, high-performance IP/Multiprotocol Label Switching (MPLS) features for service provider edge and enterprise metropolitan-area network (MAN) and WAN applications. The four-slot Cisco 7604 chassis delivers performance in a compact 5-rack unit (5RU) form factor. It can be configured two ways: with a single supervisor engine and up to three line cards, or with dual supervisor engines and up to two line cards for high availability and redundancy. The Cisco 7604 also supports redundant AC or DC power supplies for increased availability (Figure 1).

Ideal for enterprise WAN aggregation or service provider environments, the Cisco 7604 offers one of the industry's leading arrays of interfaces (DS-0 to OC-192/STM-64, Fast Ethernet, Gigabit Ethernet, and 10 Gigabit Ethernet) and services modules such as IP Security (IPSec), firewall, Secure Sockets Layer (SSL) VPN, intrusion detection system (IDS), and denial-of-service (DoS) protection. The Cisco 7604 supports the new Cisco Shared Port Adapter (SPA)/SPA Interface Processor (SIP) portfolio, offering dramatically increased slot economics. It also supports the Enhanced FlexWAN module, which offers port adapter investment protection for customers who want to migrate from their Cisco 7500 or Cisco 7200 routers.

As with all Cisco 7600 Series routers, the Cisco 7604 chassis accommodates a broad selection of line cards supporting numerous applications, including:

- Shared Port Adapter and SPA Interface Processors: T1/E1, channelized T1/E1, T3/E3, Channelized T3, OC-3/STM-1, OC-12/STM-4 and OC-48/STM-16 POS, OC-192/STM-64 POS, OC-3/STM-3 ATM, OC-12/STM-4 ATM, OC-48/STM-16 ATM, Fast Ethernet, Gigabit Ethernet, and 10 Gigabit Ethernet.
- Optical Service Modules: OC-3/STM-1, OC-12/STM-4 and OC-48/STM-16 POS, OC-12/STM-4 ATM, Gigabit Ethernet WAN, Channelized T3 (CT3) and OC12/STM-4
- FlexWAN Module: Supporting Cisco 7200 and 7500 WAN port adapters for DS0 to OC-3
- LAN Ethernet Modules: 10/100 Mbps, Gigabit Ethernet, and 10-Gigabit Ethernet
- Services Modules: IPSec, Firewall, Network Analysis, Content Switching, and SSL

#### Figure 1

Cisco 7604 Router



# **Applications**

The flexible Cisco 7604 Router is ideal for addressing high-performance applications such as:

- High-end customer premises equipment (CPE)
- Leased line (Figure 2)
- IP/MPLS provider edge (Figure 2)
- Metro Ethernet (Figure 3)
- Enterprise WAN aggregation (Figure 4)

Figure 2
Small or Medium POP – Service Provider Leased Line and MPLS

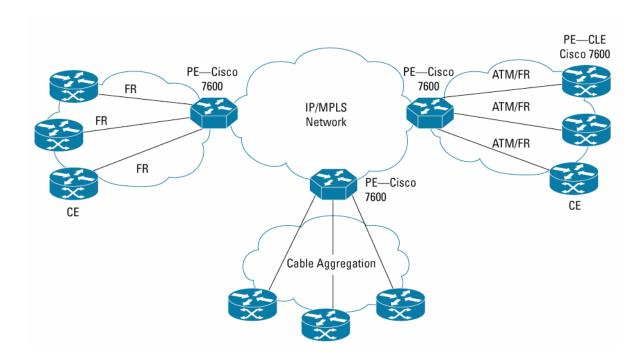
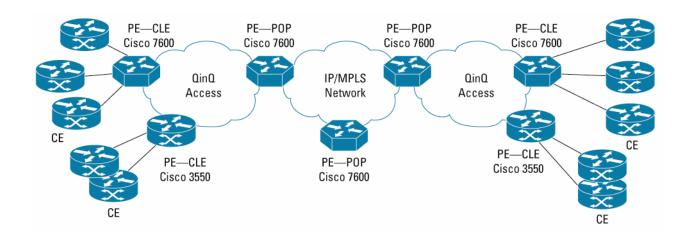
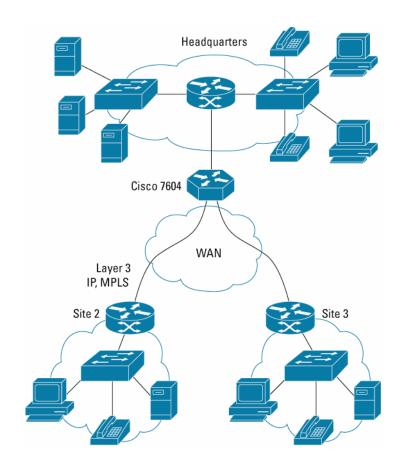


Figure 3
Small or Medium POP – Service Provider Metro Ethernet



**Figure 4**Enterprise WAN Aggregation



## **Feature Summary**

#### Cisco 7604 Chassis Features

- 5RU (8.75-inch) compact chassis, up to nine chassis per seven-foot rack
- Four slots (two supervisor slots and two interface slots or one supervisor slot with three interface slots)
- 1 + 1 route processor protection capability
- 1 + 1 power supply protection option, AC or DC
- Network Equipment Building System (NEBS) Level 3 compliance (post-first customer shipment [FCS])
- Single-side connection management for interface and power terminations
- · Side-to-side airflow

## Cisco 7604 System Features

- 30 Mpps hardware-based Cisco Express Forwarding
- 30 Mpps hardware-based access control lists (ACLs), classification, policing, and marking
- 320-Gbps total throughput
- Up to 144Mpps forwarding rate distributed

### **Product Specifications**

Table 1 gives specifications of the Cisco 7604.

Table 1. Product Specifications

Features	Descriptions
Physical Specifications	5RU (8.75-inch) chassis
	4-slot chassis
	• Dimensions (H x W x D): 8.75 x 17.5 x 21.75 in. (22.225 cm x 44.45 cm x 55.245 cm)
	Weight: 40 lb
	Power requirements: 110 to 240 VAC, -48 to -60 VDC
	Mean time between failure (MTBF): 7 years for system configuration
Environmental Conditions	Operating temperature: 32 to 104°F (0 to 40°C)
	• Storage temperature: -4 to 149°F (-20 to 65°C)
	Relative humidity, operating: 10 to 85% noncondensing
	Relative humidity, storage: 5 to 95% noncondensing
	Operating altitude: -500 to 6500 ft

Features	Descriptions
Regulatory Compliance	EMC
	FCC Part 15 (CFR 47) Class A
	ICES-003 Class A
	EN55022 Class A
	CISPR22 Class A
	AS/NZS 3548 Class A
	VCCI Class A
	• EN55024
	• ETS300 386
	• EN50082-1
	• EN61000-3-2
	• EN61000-3-3
	Regulatory Compliance
	• UL 60950
	• IEC 60825-1, -2
	• IEC 60950
	• EN 60950, EN 60825-1, -2
	CAN/CSA-C22.2 No. 60950-00
	AS/NZS 3260-1993
	• 21CFR1040
Safety and Environmental Standard	GR-63-Core NEBS Level 3 (post-FCS)
Compliance	GR-1089-Core NEBS Level 3 (post-FCS)
	ETSI 300 019 Storage Class 1.1
	ETSI 300 019 Transportation Class 2.3
	ETSI 300 019 Stationary Use Class 3.1
Minimum Software Release	Cisco IOS® Software Release 12.2.18SXE

# **Ordering Information**

To place an order, visit the Cisco Ordering Home Page or refer to Table 2.

Table 2. Ordering Information

Chassis Bundles	Description
7604-SUP7203B-PS	Cisco 7604, 4-slot chassis (includes high-speed fan module, mounting kit, and cable guide) with 1 Cisco Catalyst® 6500 Series/Cisco 7600 Series Supervisor Engine 720, and a single 2700-WAC power supply; the AC power supply may be changed to DC for a nominal fee; additional memory is optional
7604-2SUP7203B-2PS	Cisco 7604, 4-slot chassis (includes high-speed fan module, mounting kit, and cable guide) with 2 Supervisor Engine 720-3Bs and 2 2700-WAC power supplies; the AC power supplies may be changed to DC for a nominal fee; additional memory is optional
7604-SUP7203XL-PS	Cisco 7604, 4-slot chassis (includes high-speed fan module, mounting kit, and cable guide) with 1 Supervisor Engine 720-3BXL and a single 2700-WAC power supply; the AC power supply may be changed to DC for a nominal fee; additional memory is optional

Chassis Bundles	Description
7604-2SUP720XL-2PS	Cisco 7604, 4-slot chassis (includes high-speed fan module, mounting kit, and cable guide) with 2 Supervisor Engine 720-3BXLs and 2 2700-WAC power supplies; the AC power supplies may be changed to DC for a nominal fee; additional memory is optional
Spare Units	Note that "=" denotes a spare order
CISCO7604=	Cisco 7604 Router, mounting kit, and cable guide
PWR-2700-AC/4=	2700-WAC power supply for Cisco 7604
PWR-2700-AC/4=	2700-WDC power supply for Cisco 7604
CAB-7513ACU	AC power cord (U.K.)
CAB-7513ACR	AC power cord (Argentina)
CAB-7513ACSA	AC power cord (South Africa)
CAB-ACS-10	AC power cord (Swiss)
CAB-AC-2500W-US1	Power cord, 250 VAC 16A, straight blade NEMA 6-20 plug, United States
CAB-AC-C6K-TWLK	Power cord, 250 VAC 16A, twist lock NEMA L6-20 plug, United States
CAB-AC-2500W-EU	Power cord, 250 VAC 16A, Europe
CAB-AC-2500W-INT	Power cord, 250 VAC 16A, International
CAB-ACS-16	AC power cord (Swiss) 16A
CAB-AC-16A-AUS	Power Cord, 250VAC, 16A, Australia C19
CAB-AC-2500W-ISRL	Power Cord, 250VAC, 16A, Israel
CAB-7513AC	AC POWER CORD NORTH AMERICA (110V)
CAB-C19-CBN	Cabinet Jumper Power Cord, 250 VAC 16A, C20-C19 Connectors
FAN-MOD-4HS=	High-speed fan module for Cisco 7604 Chassis
KIT-MNTG-CG-4=	Mounting kit and cable guide for Cisco 7604
CLK-7600=	Spare clock card for Cisco 7603, Cisco 7604, Cisco 7606, or Cisco 7609

## **Service and Support**

Cisco Systems<sup>®</sup> offers a wide range of services programs to accelerate customer success. These innovative services programs are delivered through a unique combination of people, processes, tools, and partners, resulting in high levels of customer satisfaction. Cisco services help you protect your network investment, optimize network operations, and prepare your network for new applications to extend network intelligence and the power of your business. For more information about Cisco services, refer to Cisco Technical Support Services or Cisco Advanced Services.

### For More Information

For more information about the Cisco 7604 Router, visit <a href="http://www.cisco.com/go/7600">http://www.cisco.com/go/7600</a> or contact your local Cisco account representative.



### **Corporate Headquarters**

Cisco Systems, Inc. 170 West Tasman Drive San Jose, CA 95134-1706 USA www.cisco.com

Tel: 408 526-4000 800 553-NETS (6387)

Fax: 408 526-4100

**European Headquarters** 

Cisco Systems International BV Haarlerbergpark Haarlerbergweg 13-19 1101 CH Amsterdam The Netherlands www-europe.cisco.com

Tel: 31 0 20 357 1000 Fax: 31 0 20 357 1100

Cisco Systems, Inc. 170 West Tasman Drive San Jose, CA 95134-1706 USA

**Americas Headquarters** 

www.cisco.com Tel: 408 526-7660 Fax: 408 527-0883 **Asia Pacific Headquarters** 

Cisco Systems, Inc. 168 Robinson Road #28-01 Capital Tower Singapore 068912 www.cisco.com

Tel: +65 6317 7777 Fax: +65 6317 7799

Cisco Systems has more than 200 offices in the following countries and regions. Addresses, phone numbers, and fax numbers are listed on the Cisco Website at www.cisco.com/go/offices.

Argentina • Australia • Australia • Belgium • Brazil • Bulgaria • Canada • Chile • China PRC • Colombia • Costa Rica Croatia • Cyprus • Czech Republic • Denmark • Dubai, UAE • Finland • France • Germany • Greece • Hong Kong SAR Hungary • India • Indonesia • Ireland • Israel • Italy • Japan • Korea • Luxembourg • Malaysia • Mexico The Netherlands • New Zealand • Norway • Peru • Philippines • Poland • Portugal • Puerto Rico • Romania • Russia Saudi Arabia • Scotland • Singapore • Slovakia • Slovenia • South Africa • Spain • Sweden • Switzerland • Taiwan Thailand • Turkey • Ukraine • United Kingdom • United States • Venezuela • Vietnam • Zimbabwe

All contents are Copyright © 1992-2005 Cisco Systems, Inc. All rights reserved. Catalyst, Cisco, Cisco IOS, Cisco Systems, and the Cisco Systems logo are registered trademarks or trademarks of Cisco Systems, Inc. and/or its affiliates in the United States and certain other countries.

All other trademarks mentioned in this document or Website are the property of their respective owners. The use of the word partner does not imply a partnership relationship Pa/LW9329 09/05 between Cisco and any other company. (0502R)

Cisco Systems, Inc. All contents are Copyright © 1992–2005 Cisco Systems, Inc. All rights reserved. Important Notices and Privacy Statement. Page 9 of 9